

BETAMINI

Pressure & Temperature Switches



Typical advantages for using the BETAMini are:

- Wide ranges from -1 to 540 barg.
- Wide selection in wetted parts.
- IP 65
- Excellent repeatability
- Vibration resistant

- Field adjustable.
- Maintenance free.
- CE-mark
- PED approved
- High overrange pressure, up to 600 bar.

Ready to use, WORLDWIDE!



THE "BETAMINI" YOUR SPECIAL IS OUR STANDARD

Our switches will do what you want! JUST TRY IT!

Over more then 40 years,

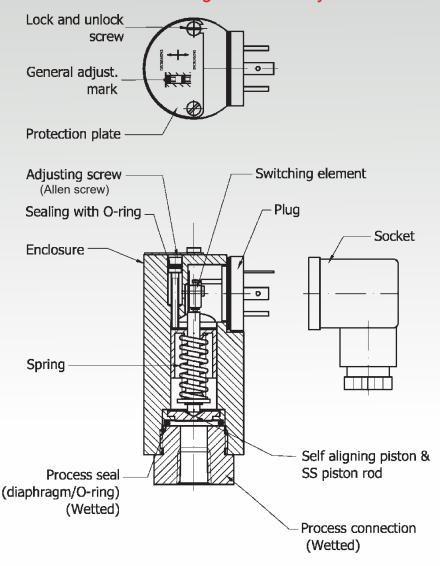
BETA designed and produced the best pressure and temperature switches for our customers.

This has given us valuable and detailed experience of industrial needs. It resulted in a high quality OEM instrument: the BETAMINI.

The growing demand for high quality, rialible products has increased the need for better components. No OEM can efford to be less than certain about the components behind his nameplate! Afterall, weekest components determines your overall strength.

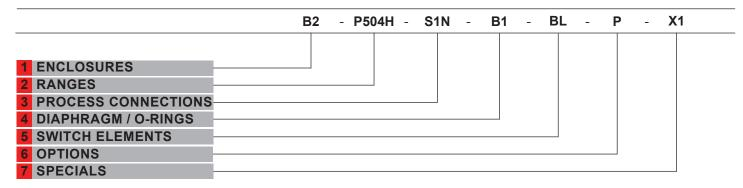
The "BETAMINI" fulfils the need for a high quality OEM Pressure, and Temperature switch with build-in reliability.

BETA can deliver the right switch for your needs!



GUIDE OF HOW TO SELECT YOUR BETA SWITCH

BETA uses a simple and logical model code system for easy, accurate product specification, project coordination, efficient document handling and after sales service.



TO SELECT YOUR SWITCH:

Follow section 1 through 5 If required: For "Optional" and "Special" accessories

Follow section 6 or 7.

Ambient temperature: Standard: -30 to +80°C

Repeatability: ± 0.5% of Full Range* (measured at 20°C ambient

temperature acc. to ANSI/I.S.A.-S51.1-1979).

Free of charge: BETA will add your tag no. on the nameplate and set the

pressure switches at desired setpoint if this is requested

on your order.

(Temperature switches can also be set at an additional charge)

Waranty: 12 months from ex-works date of manufacture (excl. "wetted parts").

Note:

Wetted parts are not guaranteed against corrosion or permeation since processes vary from plant and concentration of harmful fluids, gasses or solids vary from time to time in a given process.

Empirical experience by users should be the final guide and alternate materials based on this are generally available.

PRESSURE SWITCHES

1 ENCLOSURES

B2 - P504H - S1B - B1 - BL - P - X1

ENCLOSURE CODE	CLASSIFICATION	ELECTRICAL CONNECTION	MATERIAL	EARTH TERMINAL
B2	Weathertight (IP65)	Hirschmann Plug conn. Type A. ISO4400	Aluminium	Standard (Via plug)

2 RANGES for Pressure switches

B2 - <mark>P504H</mark> - S1B - B1 - BL - P - X1

RANGE CODE	ADJUSTABLE R	ANGE	TYPICAL DEAD	BAND	MAX. OVERRANGE PRESSURE	PROOF PRESSURE	
P 502 H ¹)	0,3 - 2	bar	65	mbar			
P 504 H ¹)	0,3 - 3,8	bar	85	mbar			
P 506 H 1)	0,5 - 10	bar	175	mbar	200 bar		
P 508 H ¹)	1,0 - 25	bar	480	mbar		600 bar	
P 708 H ¹)	3 - 85	bar	2,25	bar			
P 808 H ¹)	5 - 170	bar	5	bar	300 bar		
P 908 H	10 - 300	bar	16 bar		400 bar		

¹⁾ EC, Type Examination - Directive 97/23/EC-PED, certificate no.: 01202 931-B-11-0009-02

^{*} For standard BETA switch (Switch with "BL" switching element and "B1" diaphragm/O-Ring).

PRESSURE SWITCHES

RANGES for Fluid power switches

B2 P504H S₁N В1 BL X1

RANGE CODE	ADJUSTABLE R	ANGE	TYPICAL DEADBAND		MAX. OVERRANGE PRESSURE	PROOF PRESSURE
P 904 F	12 - 55	bar	9	bar		
P 908 F	20 - 300	bar	15	bar	650	700
P 918 F	30 - 540	bar	20	bar		

Fluid Power switches are to be used on clean, lubricating fluids only.

RANGES for Vacuum switches

RANGE CODE	ADJUSTABLE RANGE (INCR. VAC. TO PRESS.)	TYPICAL DEADBAND (VAC. / PRESS.)	MAX. OVERRANGE PRESSURE	PROOF PRESSURE
V 506 H	-1/ 0/ +6 bar	80/ 100/ 130 mbar	200 bar	600 bar

PROCESS CONNECTIONS

B2 P504H S₁N X1

PROCESS CONNECT	SS	316	BRASS			
SIZE / CODE	NPT	BSP	NPT	BSP		
1/4" F	S1N	S1B				
1/2" F	S2N	S2B				
1/2" M	S7N 1)	S7B 1)				
1/4" F			B1N ²)	B1B ²)		

Other sizes and materials available, consult factory.

- 1) NOT on Fluid Power Pressure Switches.
- 2) Standard on Fluid Power Pressure Switches.

DIAPHRAGM / O-RINGS

B2 P504H S₁N BL X1

DIAPHRAGM/ O-RING CODE	DIAPHRAGM	O-RING	APPLICATION	DEADBAND MULTIPLIER
B1	Buna-N	Buna-N ¹)	Standard water / oil (-30°C to +80°C).	1.0
P1	PTFE (Polyimide coated	Buna-N	Oil / air / water.	1.5
P2	with PTFE)	Viton-A ³)	High temperature NOT below -10°C.	1.5
E6	EPDM	EPDM 1) 2)	Some hydraulic fluids.	1.0
N3	Neoprene	Neoprene 1) 2)	When required.	1.0
S0	Welded diaphragm	None 4)	High permeative gases.	3.0
S1		Buna-N	Highly corrosive and permeative acids.	2.0
S2	SS 316	Viton-A ³)	High temperature NOT below -10°C.	2.0
S3		Neoprene	Permeative refrigerant gases.	2.0
V2	Viton-A	Viton-A ³) ²) ¹)	High temperature NOT below -10°C. 3) 2) 1)	1.5

¹⁾ Fluid power switches are limited to these options. (O-ring only with SS 316 piston).

Note:

Wetted parts are suggested for use on the service indicated. However they do not constitute a guarantee against corrosive or permeation since processes vary from plant to plant.

Empirical experience by users should be the final guide. The diaphragm / O-Ring combinations are for process temperatures of -30°C to +80°C, unless otherwise indicated.

For process temperatures beyond these limits please contact your BETA Switch Representative.

²) Not in combination with option "P".

³) For process temperature > 100°C, consult your BETA Switch Representative.

⁴⁾ Only for 1/4" and 1/2" process connections. Not for vacuum switches.

PRESSURE SWITCHES

SWITCHING ELEMENTS

B2	-	P504H	-	S1N	-	B1	-	BL	-	Р	-	X1	
----	---	-------	---	-----	---	----	---	----	---	---	---	----	--

SWITCHING	DESCRIPTION	MAX. R. (RE		DEADBAND	
ELEMENT CODE		VAC.	VDC	MULTIPLIER	
BL	Standard use	250/ 3A	28/ 3A	1.0	
BG	Gold Alloy Contacts	250/ 1A	28/ 1A	1.5	

NOTE: Switching Elements - ONLY available with **S.P.D.T.** action micro.

OPTIONS

B2 - F	P504H -	S1N	-	B1	-	BL	-	Р	-	X1	

OPTION CODE	DESCRIPTION
В	Industrial cleaning of "wetted" parts for oxygen services.
M	Vacuum protection plate (Standard SS 316).
Р	Recommended on strong process pulsations (only on "PH" range).

SPECIALS

S1N - B1 - BL - P -

We can incorporate numerous specials to meet your requirements.

These special requirements are indicated by the letter "X" in the model code or at the end of the model number, followed by a figure showing the number of specials.

Example:

"X1" at the end of model reference means one special. "X2" at the end of th model reference means two specials have been incorporated.

Details of each special must always be specified completely on inquiries and orders.

Example for specials for BETAMINI switches are:

- Special electrical connections.
- Special process connections
- Chemical seals, send us complete specifications if required.

BETA MINI Pressure & Temperature switch - Certification:

Marine Appoval

B-series type approval DNV rules for classification: DNV-GL-CG-U339

Pressure switches : TAA 0000 2VB Temperature switches : TAA 0000 2VC



TEMPERATURE SWITCHES

ENCLOSURES

T548H D00 S0 BL X1

ENCLOSURE CODE	CLASSIFICATION	CLASSIFICATION ELECTRICAL CONNECTION		EARTH TERMINAL
B2	Weathertight (IP54)	Hirschmann Plug connection Type A. ISO4400	Aluminium	Standard (Via plug)

RANGES

B2 T548H D00 X1 S0 BL

RANGE CODE	ADJUSTAB RANGE	LE	MAX. DEADBAN	ND	MAX. TEMPERAT	URE	PROOF TEMPERAT		MAX. PROC PRESSU						
T 528 H	-40 / +40	٥°			+125	°C	+200	°C							
T 548 H	0 / +95	°C	5	5	5	5	5	5	5 °C	+200	°C	+250	°C	175	bar
T 568 H ¹)	+60 / +180	٥°							5	5	5	5	3	5	5 C
T 588 H ²)	+160 / +300	°C			+400	°C	+450	°C							

- 1) In case process temperature > 140 °C, Direct mount sensing bulb is not recommended.
- 2) Not in combination with Direct mount sensing bulb.

SENSOR BULBS

B2 T548H **D00** S0 BL X1

PROCESS CONNECTION	SENSOR CODE	TYPE OF TEMPERATURE SENSING BULB					
	D00	Direct mount. ¹)	128 mm length				
1/2" NPT (M)	D02	Direct mount.	225 mm length				
	C02		2 m. capillary length				
	C03		3 m capillary length				
	C05	Capillary mount.	5 m. capillary length				
	C10		10 m. capillary length				
	CXX		Special capillary length ²)				

Note: All SS 316 stainless steel sensor, capillary (SS 304 armored) and compression fitting.

- 1) Not in combination with range T588H (+160/+300 °C), not recommended with T568H in case of process temperature >140 °C.
- ²) Length of capillary should be specified, consult your BETA Switch Representative. (Max 15 m.)

DIAPHRAGM / O-RINGS

B2 T548H S0 D00 X1

All temperature switches have "S0" welded diaphragm.

SWITCHING ELEMENTS

T548H D00 S0 X1

SWITCHING	APPLICATION	MAX. R. (RE		DEADBAND MULTIPLIER		
ELEMENT CODE	-	VAC.	VDC			
BL	Standard use	250/ 3A	28/ 3A	1.0		
BG	Gold Alloy Contacts	250/ 1A	28/ 1A	1.5		

TEMPERATURE SWITCHES

6 SPECIALS

B2 - T548H - D00 - S0 - BL - X1	B2	_	T548H	-	D00	_	S0	_	BL	_	X1
---------------------------------	----	---	-------	---	-----	---	----	---	----	---	----

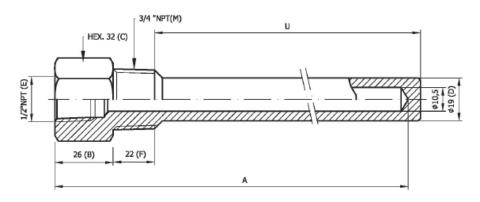
We can incorporate numerous specials to meet your requirements.

These special requirements are indicated by the letter "X" in the model code or at the end of the model number, followed by a figure showing the number of specials.



ACCESSORIES

Thermowell (SS 316)

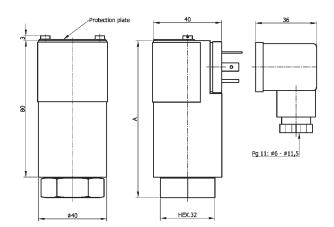


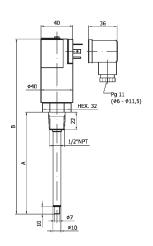
Standard BETA Thermowell

CODE	INSERTION ELEMENT LENGTH U (MM)	INSERTION ELEMENT LENGHT A (MM)	FIT TO BETA TEMP. SENSING BULB
TW 11	115	155	D00, C02, C03
TW 15	155	195	C02, C03, C05
TW 19	190	228	D02, C02, C03, C05

NOTES:

- 1. BETA Thermowells to be ordered as separate item. Do not include Thermowell code into the switch code.
- 2. Special Thermowell possible. Consult your BETA Switch Representive.

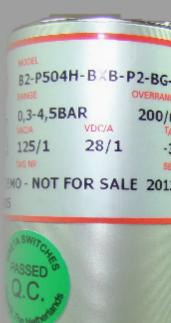




BETAMINI

Pressure & Temperature Switches









OFFICE:



Verrijn Stuartlaan 22 2288 EL Rijswijk The Netherlands

E-MAIL: 2sales@beta-b.nl **TELEPHONE:** +31 (0)70 - 319 9700

INTERNET:

BETA Pressure & Temperature swite manufactured in The Neth



We reserve the right to make technical changes or modify the contents of this document without prior notice. With regard to purchase orders, the agreed particulars shall prevail. BETA B.V. does not accept any responsibility whatsoever for potential errors or possible lack of information in this document.

We reserve all rights in this document and in the subject matter and illustrations contained therein. Any reproduction, disclosure to third parties or utilization of its contents - in whole or in parts - is prohibited without prior written consent of BETA B.V.